



## LTC002501\*A02

Туре	LTCS 250 or LTCH 250
Number of Poles	1 NO
Mounting Position	Horizontal or Vertical
Control Voltage Rating [Vdc]	12 ÷ 220
Auxiliary Contact Blocks	Max 4 x (1 NO + 1 NC or 2 NO)
Block Type*	SL
Arc chute type	Polyester Resin - Ceramic
Contact tips material*	S6

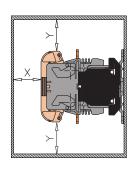
<sup>\*</sup> For details please refer to dedicated technical note

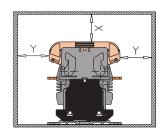
## Description

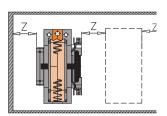
Contactor with double interruption in air, electromagnetic control by full power coil. Single state functioning. Reference standard IEC 60077.

Electrical Characteristics		
Rated Operational Voltage [Vac/Vdc]	1500	
Max Operational Voltage [Vac/Vdc]	2000	
Rated Insulation Voltage [V]	2000	
Conventional Free Air Thermal Current [A] at 75°C	200	
DC-Rated Operational Current (τ=15ms) [A]	Polyester Resin arc chute	Ceramic arc chute
1500V	20	25
750V	80	120
DC-Maximum Breaking Capacity (τ=15ms) [A]		
1500V	30	40
750V	160	180
AC-Maximum Breaking Capacity (cosφ=0,8; 50Hz) [A]		
1500V	40	50
750V	260	320
Component Category / Operational Frequency Class	A2 / C3	
Short Circuit Withstand Capacity for 5ms [kA]	4	
Critical Current Range [A]	DC Reverse current	
Fault Making Capacity [kA]	2.4	
Blow Out Circuit Type	Permanent I	Magnet

Minimum clearances from metal parts [mm] X = 120; Y = 120; Z = 30









电话: 138 1800 8862 网址: www.sh-onwin.com 邮箱: jackyzcs@sh-onwin.com

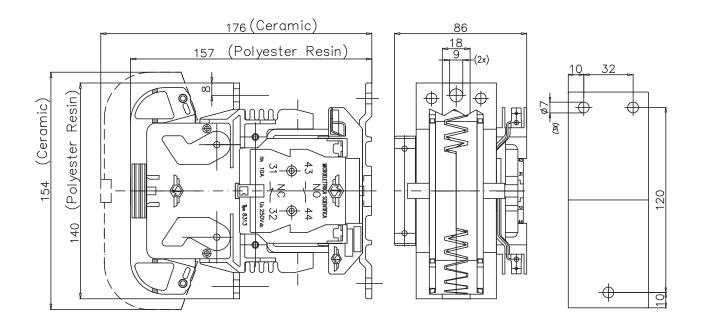
## Switches

Mechanical Characteristics	
Mechanical Endurance (cycles)	2x10 <sup>6</sup>
Shock and Vibrations (IEC61373)	Cat.1 - Class B
Weight [kg]	2

Control Circuit	
Control Voltage Range	0.7Uc ÷ 1.25Uc
Power Consumption (U <sub>c</sub> and T = 20°C) at Pick Up - when Holding [W]	32 - 32
Mechanical Operation Time (U <sub>c</sub> and T = 20°C) when Closing - Opening [ms]	50 - 20
Time Constant (L/R) at Pick Up - when Holding [ms]	25 - 50
Electrical Connections	Fast-On 6.35x0.8mm - Screw M4

Auxiliary Contacts	
Tips material	Solid Silver (Gold plating opt)
Rated Operational Voltage [Vac / Vdc]	250
Rated Current [A]	10
Minimum Switching Current at 16V <sub>dc</sub> [mA]	20
Electrical Connections	Fast-On 6.35x0.8mm - Screw M4

Environmental Conditions	
Stock Temperature Range	-50°C ÷ +85°C
Operational Temperature Range	-40°C ÷ +75°C
Pollution Degree - Overvoltage Category (EN 50124-1)	PD3 - OV3
Max Altitude without Performance Derating [m]	1500





电话: 138 1800 8862 网址: www.sh-onwin.com 邮箱: jackyzcs@sh-onwin.com